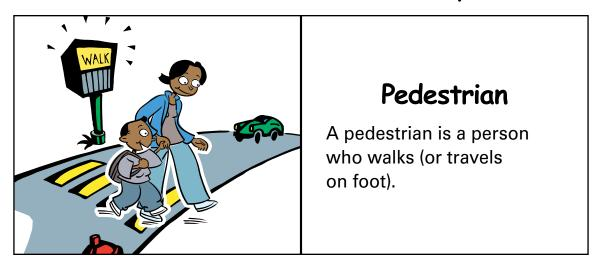
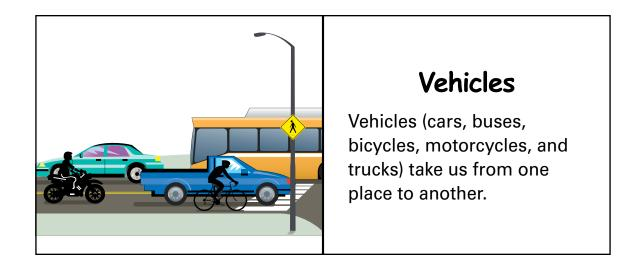

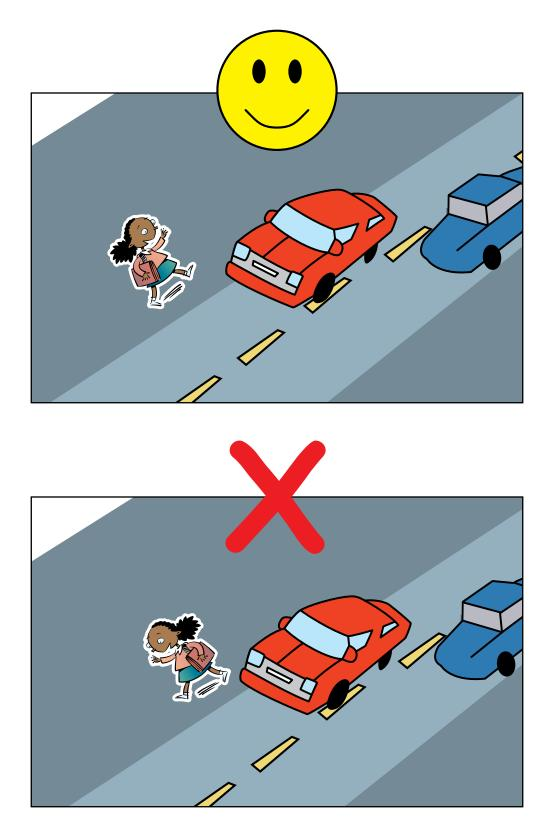
Discussion & Demonstration Vocabulary Cards










2. Walk on the Left Side Situation

3. Walk Safely Situation

Situation A



Situation **B**




3. Walk Safely Situation (continued)


Situation C



Situation D



5. Dress to Be Seen Vocabulary Card




Reflective Materials

Reflective materials are shiny and become brighter when light hits them. You should put reflective materials on your clothing when it is dark outside so drivers can see you.




Activity Option A






Activity Option A



LESSON PLAN: Lesson 1 Second – Third Grade

Activity Option A





Activity Option A

